# Your guide to hard surface flooring

An essential resource to selecting a long-lasting hard surface floor that's right for you





### Welcome

If you are looking for long-lasting flooring for your home, our guide helps you choose the right hard surface product for you. Whether you are building or renovating, we'll highlight key areas to consider to make an informed decision. Let's discover the right floor for you!

### Contents

Where to start? Create a clear vision Consider performance	Page 2
Lifestyle factors Your lifestyle factors Comparison key Joint systems	Page 5
Comparing products Wood/timber Laminate Cork + CorkWood Hybrid Leather	Page 8
The details matter Underlay Trims Installation Sustainability Aftercare	Page 16
Contact us Flooring checklist	Page 21

#### Need advice now?

Talk to our team in Hamilton on 07 959 1861 or Tauranga on 021 977 548.







### Where to start?

With so many hard flooring options to choose from, it can be overwhelming to know where to start. But, don't worry! We know that creating a clear vision and focusing on product performance will serve as an excellent starting point for your new build or renovation journey.

### Create a clear vision

To make your renovation or new home build a success, it's essential to have a clear vision of the interior style you want.

Begin by selecting wall colours, textures, furniture, and decor pieces that complement each other. If you're uncertain about how these elements work together, consider talking to an interior designer or colour consultant.



### Next, it's time to consider the type of flooring that best suits your style.

You might opt for a classic wood plank design, a patterned wood look like herringbone or chevron, a tile-look surface, or perhaps something unique such as cork or leather flooring.

It's important not to choose a specific flooring product at this stage, but to consider all the options. First and foremost, consider performance and suitability for your needs.



### Consider performance

Product performance is often overlooked when selecting a floor, yet it is the most crucial aspect to consider. Many people make the mistake of choosing a floor based on colour and price.

However, performance needs to be the primary factor in decision-making, as some flooring surfaces may better suit your needs than others while still achieving the same aesthetic. The interior images below show a light-coloured wood-look floor that are very similar in aesthetic. However, each floor surface is a different hard flooring product, each with its own set of performance qualities

When choosing a hard surface floor, first understand what each product offers so that you can match its unique qualities with your lifestyle requirements.

"performance needs to be the primary factor in decision-making, as some flooring surfaces may better suit your needs than others while still achieving the same aesthetic."















### Lifestyle factors

A floor is never good value if it needs to be replaced before the end of its lifetime. It's essential that you choose a long-lasting floor that can live up to your lifestyle. We have narrowed down ten key factors to consider when selecting a floor.

### Your lifestyle factors

When evaluating flooring performance, it is crucial to consider your lifestyle factors. While it would be ideal if there were a one-size-fits-all solution, different households will have different needs when searching for a long-lasting floor.

#### Comparison key

Use the list below to help you determine which factors are most important to you. By identifying your priorities, you can refer to the corresponding icons in the *Compare Products* section to see how different flooring surfaces might perform in your home.



Water resistance



Hard-wearing surface



Sun/fade resistance



Children & pets



Stain resistance



**Environment** 



Warmth & comfort



Cost



**Quietness** 



Repairability

### Joint systems

In the 20 years we have been installing floors, we have found two main methods for connecting boards that we trust: the traditional T&G (tongue-and-groove) system that's used exclusively on our glued timber floors, and the mechanical interlocking system called Uniclic® for floating floors – ranges installed without glues or adhesives.

As new methods are developed, we assess these to make sure we continue to provide a quality installation.



#### **T&G**

- Firmer feel that's quieter underfoot
- No expansion joints for a seamless look
- Slower and more costly to install



#### Uniclic®

- Reversible joint allows repairability
- Prevents gaps and warps between boards
- Requires expansion joints in larger areas








### Compare products

The following pages provide a general overview of popular hard surface ranges. This will give you an idea of which product may be better suited to your lifestyle and live up to your needs.



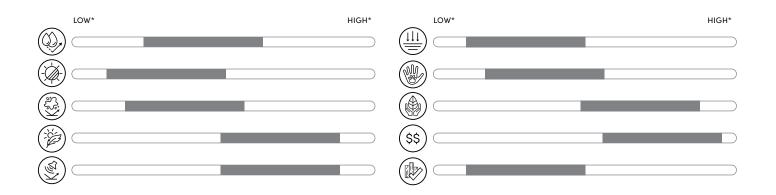
#### Wood/timber





Wood/timber floors offer a luxurious and timeless charm. There are two types of wood flooring available: T&G solid timber, which is glued and finished with polyurethane, and pre-finished engineered timber flooring that has a strengthened core, and can be installed as glued or floating.

Engineered timber flooring has become a popular choice in New Zealand homes because it addresses some of the limitations of solid timbers.




#### What to look for?

#### Quality wood/timber floors feature:

- High-quality, pre-finished or custom finished coatings
- A re-sandable surface layer
- Floating floor or glued to sub-floor installation
- A variety of wood grades for a clean or rustic finish
- Unmatched natural beauty of a real timber surface





#### Laminate



Laminate floors are durable, cost-effective and provide a long-lasting alternative to timber flooring. Authentic textures and colours create an indistinguishable wood look that adds elegance to any space.

Whether you have children, pets, or lead a busy lifestyle, laminate flooring is the perfect choice for those needing a floor surface to withstand it all.



#### What to look for?

#### Quality laminate floors feature:

- High-quality, pre-finished or custom finished coatings
- A re-sandable surface layer
- Floating floor or glued to sub-floor installation
- A variety of wood grades for a clean or rustic finish
- Unmatched natural beauty of a real timber surface





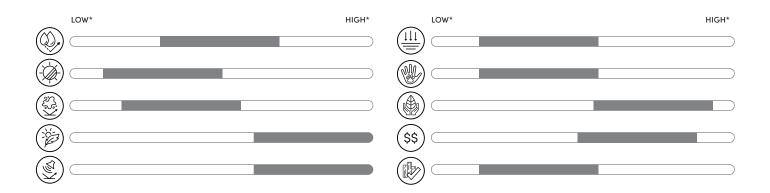
#### Cork + CorkWood



Cork and CorkWood floors are warm, quiet, and comfortable. Antibacterial cork backing actively fights against mould and mildew. Cork offers a traditional look, while CorkWood combines the look of timber with the advantages of cork.

#### **Quality floors feature:**

- High-quality pre-finished coatings
- FSC® certified cork





#### Hybrid (Hybrid Vinyl / SPC / WPC)




Hybrid Vinyl flooring is completely waterproof, easy to clean, and mimics the look of natural timber or tiles. Hybrid floors are ideal for wet areas such as bathrooms, laundries, and pool houses, and offer fast installation for home renovations.

#### **Quality floors feature:**

- Virgin vinyl for a longer-lasting healthier floor
- Quiet and comfortable underfoot





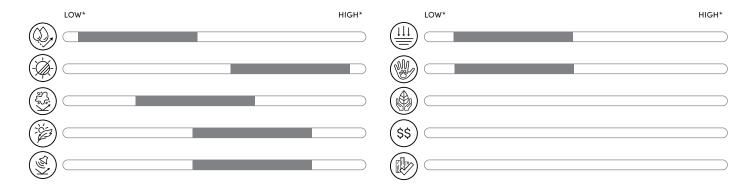
#### Leather



Leather flooring is crafted from 100% recycled and reclaimed leather and offers a striking designer look that's warm and soft underfoot – a perfect fit for offices, media rooms, bedrooms, or sitting rooms.

#### **Quality floors feature:**

- Toughened leather surface for a statement look
- FSC® Certified, built-in antimicrobial cork underlay









### The details matter

We know that the small details matter to ensure that your selected product is installed to a high standard. The following pages cover some finer details you will need to consider before installing your floor.


### Underlay

Underlay is essential for floating floors, concealing minor subfloor imperfections, and offering a moisture-resistant barrier. When installing floating floors, we recommend that you prioritise your underlay selection.

We offer two high-quality underlays: standard and noise-reducing. Opt for the noise-reducing option to enjoy up to 30% reduction in footfall noise. It's ideal for multi-story homes and apartments, larger open areas, and is the preferred choice for most homeowners.



Standard underlay\*



Noise reducing underlay\*

### **Trims**

Trims are required where floating floors meet window joinery and other surfaces. Our trims create a seamless transition, eliminating any visible gaps while allowing for necessary expansion and contraction.

Explore our options below to discover the perfect trim that adds a discreet and professional touch to your hard surface floor installation.



Standard trim to joinery: silver or champagne



Powder coated trim to carpet: matched to closest colour



Incizo trim to carpet: wider wood look matched to floor

### Installation

The installation method will be based on the manufacturer's instructions for your chosen flooring product. In some cases, you may have the flexibility to choose. However, we recommend discussing the pros and cons of each installation method with our team during your consultation to find out which is the best option for you.

#### Floating floors

The boards are locked together by a glue-free mechanical joint system and laid on the subfloor without glue or nails.

A good floating floor will have a reversible joint for repairability, and the best installation will include rebating into skirting boards and kitchen toe kicks to give a seamless and professional finish.



#### **Glued floors**

Direct-stick or glued, pre-finished or custom-finished timber flooring is installed with a specialist glue which includes a moisture barrier to prevent damage to the wood from underneath. Each plank is bonded to the sub-floor, providing a solid, unmovable finish.

Glued floors must be installed before the kitchen and skirting boards.



### Sustainability

As a renewable resource, trees play a vital role in combating climate change. By managing our forests sustainably, timber can become an infinite resource. That's why all our timber ranges carry the PEFC label, guaranteeing that the wood in your flooring comes from sustainably managed forests.

In line with our commitment to sustainability, the wooden core of our laminate flooring is 100% recovered wood, reducing our ecological footprint. Visit our website for more information: floorboards.co.nz/sustainability

### **Aftercare**

Specific cleaning kits and instructions are provided with your flooring when supplied and installed by Floorboards. Cleaning kits are easy to use and designed to help keep your new hard floor looking and performing impeccably long after installation. Cleaning kits can also be purchased directly from Floorboards. Just ask one of our team.

### Thank you!

We hope this guide has been a valuable resource in helping you with the initial stages of your flooring decisions. Let us help you to select a flooring solution that's right for you. Complete our flooring checklist and we'll be in touch to arrange a consultation. **Click the button to get started:** 

## floorboards \

#### **Hamilton**

- (s) 07 959 1861
- Level 1, 79 Church Road, Hamilton

#### Tauranga

- **©** 021 977 548
- © Consultations by appointment

#### **Quotes**

- info@floorboards.co.nz
- floorboards.co.nz









